
The Complete Guide to Caring for and Keeping Box Turtles as Pets: Your Essential Guide to a Happy, Healthy Turtle

Box turtles are popular and rewarding pets, known for their distinctive appearance and long lifespans. However, providing proper care for these reptiles requires knowledge and dedication. This comprehensive guide will provide you with everything you need to know to ensure your box turtle thrives in your home.

Choosing the Right Box Turtle

There are three main species of box turtles commonly kept as pets:



Box Turtle Care: The Complete Guide to Caring for and Keeping Box Turtles as Pets (Pet Care Expert Book 1)

by Melissa Kelly

★ ★ ★ ★ ★ 4.4 c	่วน	t of 5
Language	:	English
File size	:	648 KB
Text-to-Speech	:	Enabled
Screen Reader	:	Supported
Enhanced typesetting	:	Enabled
Print length	:	52 pages
Lending	:	Enabled



- Eastern Box Turtle (*Terrapene carolina carolina*)
- Three-Toed Box Turtle (*Terrapene carolina triunguis*)


• Ornate Box Turtle (*Terrapene ornata*)

Each species has unique characteristics, such as size, geographic range, and dietary preferences. Research each species thoroughly before making a decision.

Enclosure Setup

The enclosure should be spacious enough to allow your turtle to move freely, providing ample space for exploration and exercise.

- Size: A minimum enclosure size of 4' x 2' x 2' (1.2m x 0.6m x 0.6m) is recommended for adult turtles.
- **Substrate:** Use a safe, absorbent substrate such as cypress mulch, coconut fiber, or shredded bark.
- Hiding Places: Provide multiple hiding places for your turtle to feel secure, such as a turtle cave, log, or pile of leaves.
- Basking Area: Create a basking area with a heat lamp and a ramp or rock for your turtle to climb.
- Water Dish: Provide a shallow water dish large enough for your turtle to soak in.



Temperature and Lighting

Box turtles are ectothermic, meaning they rely on external sources to regulate their body temperature.

- Temperature Gradient: Create a temperature gradient within the enclosure, ranging from 75-85°F (24-29°C) on the basking side to 70-75°F (21-24°C) on the cooler side.
- Basking Temperature: The basking area should be 90-95°F (32-35°C).
- UVB Lighting: Provide your turtle with access to UVB (ultraviolet B) lighting for proper calcium metabolism.

Diet and Nutrition

Box turtles are omnivores, eating a variety of plant matter, insects, and small animals.

- Vegetables: Offer dark leafy greens such as romaine lettuce, collard greens, and dandelion greens.
- Fruits: Provide occasional fruits as treats, such as strawberries, blueberries, and apples.
- Protein: Feed your turtle live insects, such as crickets, worms, and snails. You can also offer cooked lean protein sources like chicken or turkey.
- Supplements: Provide calcium and vitamin D3 supplements to ensure proper nutrition.

Health and Veterinary Care

Regular veterinary checkups are essential for maintaining your turtle's health.

- Shell Health: Check your turtle's shell for any signs of damage, such as cracks or peeling.
- Eyes and Nose: Examine your turtle's eyes and nose for any discharge or swelling.
- Respiratory Health: Listen for any wheezing or crackling sounds that may indicate respiratory problems.
- Veterinary Expertise: Consult with a veterinarian experienced in reptile care for any health concerns or emergencies.

Hibernation

Box turtles brumate (hibernate) during the winter months.

- **Preparation:** Gradually decrease food and temperature in the fall.
- Hibernation Box: Provide a hibernation box filled with moist substrate, such as sphagnum moss.
- Temperature and Monitoring: Keep the hibernation box in a cool, dark place, monitoring the temperature to ensure it stays between 40-50°F (4-10°C).

With proper care, box turtles can live long and healthy lives as beloved pets. By providing a suitable enclosure, maintaining optimal temperature and lighting, offering a balanced diet, ensuring good health practices, and understanding hibernation needs, you can create a thriving environment for your box turtle. Remember, their well-being is your responsibility, and a happy, healthy turtle brings endless joy to its owner.




Box Turtle Care: The Complete Guide to Caring for and Keeping Box Turtles as Pets (Pet Care Expert Book 1)

by Melissa Kelly

★★★★★ 4.4 0	out of 5
Language	: English
File size	: 648 KB
Text-to-Speech	: Enabled
Screen Reader	: Supported
Enhanced typesetting	: Enabled
Print length	: 52 pages
Lending	: Enabled

DOWNLOAD E-BOOK



Enter the Enthralling World of Steel Stone Companion Collection Steel Stone

By J.R.R. Tolkien Prepare to be captivated by the Steel Stone Companion Collection Steel Stone, an extraordinary literary masterpiece that will...



Unveiling the Psyche of Soccer: Psychological, Archetypal, and Phenomenological Perspectives

As the world eagerly awaits the highly anticipated 2023 FIFA Women's World Cup, we embark on a captivating journey into the enigmatic realm of soccer...